

# **Crew Portal 1.3 Release Notes**

# **Product Release Information**

**Product:** BASSnet™ Crew Portal 1.3 (BN2.11 SP3 Compliant)

Release Number: CP1.3

Release Date: 17 January 2025

Customer Support: For more information or support, please visit our website

http://www.bassnet.no/

# This release addresses the following issues:

This release note describes the new features and enhancements made in BASSnet Crew Portal 1.3 released on 17<sup>th</sup> January 2025.

# **Table of Contents**

New Features		2
	Training Record Book	
	My Bulletins	
Enhancements		10
1.	General	10
2.	Payslip	10



# Recent Changes

### **New Features**

### 1. Training Record Book

☐ [CR 15023] The **Training Record Book (TRB)** module in BASSnet HR Manager has now been added to the Crew Portal app to facilitate recording, assessing, tracking, and approving crew training records.

The TRB implements a structured, multi-step workflow for managing crew training records via the Crew Portal app. This workflow involves three user types: Trainees / Cadets, Superior Officers, and Assessors (Master / Chief Engineer).

The following is a list of key features of the TRB:

### Role-Based Access Control

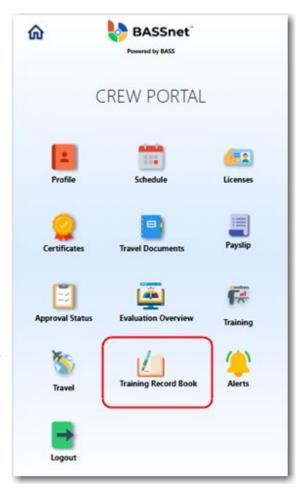
- o **Trainees:** View and edit their training records.
- Superior Officers: View the training records of Trainees and access the training records of subordinate Crew for review and scoring.
- Masters/Chief Engineers: Verify and assess Crew training records.

### Crew Access

 Crew members can access the TRB by tapping the Training Record Book module on the Crew Portal home page.

### Training Groups and Topics

- Trainees can select training topics that they must complete from a training group, and then enter the following details:
  - Brief Description (non-mandatory)
  - Type of Training (mandatory)
  - Training Log / Comments (mandatory)







### Approval Workflow

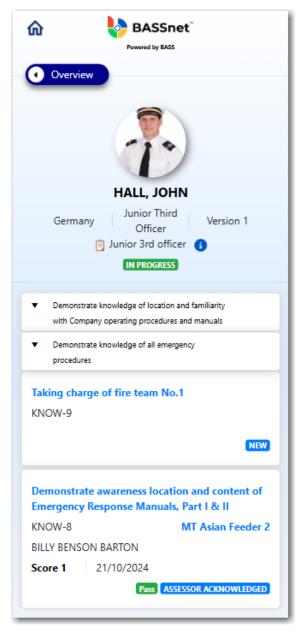
 Trainee Submission: After logging / completing a training record, the Trainee submits it to their Superior Officer.

## Superior Officer Actions:

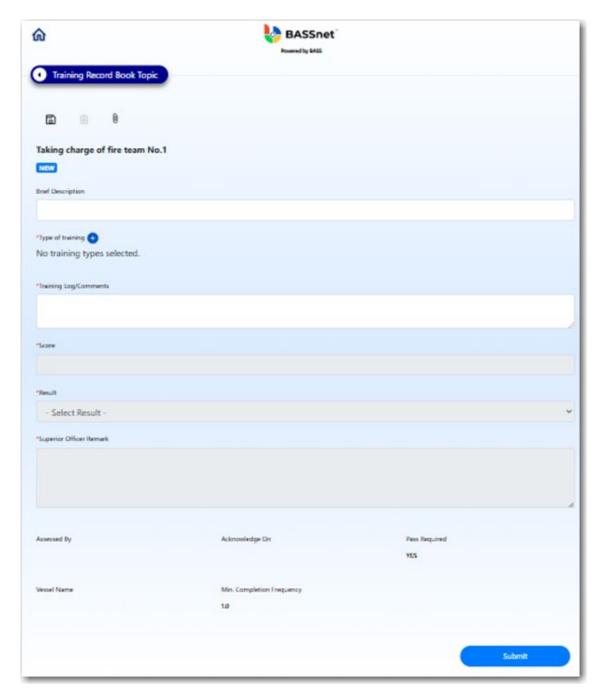
- Log in to the portal. A new alert will be displayed in the Alerts module.
- Tap to open the alert and select the training record submitted by the Trainee.
- Enter mandatory fields: Score, Result (Pass / Needs more training), and Superior Officer Remarks.
- Submit the record to the Assessor (Master or Chief Engineer).

### Master / Chief Engineer Actions:

- Log in to the portal. A new alert will be displayed in the Alerts module.
- Tap to open the alert and select the training record submitted by the Superior Officer for verification.
- Verify the training details, and then tap the Acknowledge button to approve and finalise the record.
- Specify the vessel where the training occurred.










# • Guidelines and Configurable Criteria

o The **Info** icon on the **Overview** screen provides easy access to the following TRB guidelines: **Assessment**, **Superior Officer Remarks**, **Training Log**, and **Rating Guidelines**.

**Note:** These guidelines are set in the TRB registers in BASSnet HR Manager and are configured by Admin users who have access to the registers.





## 2. My Bulletins

☐ [CR 15431] The **My Bulletins** module has been introduced in the Crew Portal app, allowing the crew to read and comment on published bulletins.

**Note:** Only bulletins published on BASSnet Web (3.0 and later versions) will be displayed in the Crew Portal app. Bulletins published in the desktop version of BASSnet (2.11 SPx and earlier versions) are NOT supported.

The following is a list of key features of the new My Bulletins module:

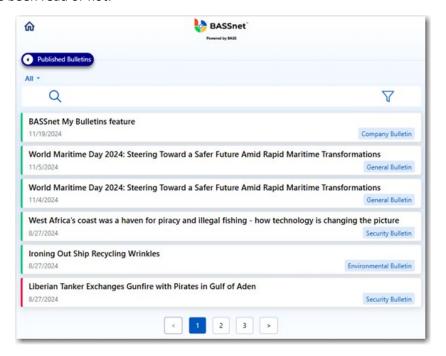
- Office User Publishing via BASSnet Web 3.0 My Bulletins
  - Bulletin creation and publishing are managed exclusively in BASSnet Web 3.0 – My Bulletins by office users.
  - Once published, bulletins are made available to the crew in the Crew Portal app for their reading.

# Profile Schedule Licenses Certificates Travel Documents Evaluation Overview Training Travel Powered by BASS CREW PORTAL Licenses Licenses Licenses Licenses Licenses Licenses Licenses Licenses

### Bulletin Colour Indicators

- Red: Bulletins requiring reader acknowledgement.
- o **Green**: Bulletins that do not require reader acknowledgement and can be dismissed.

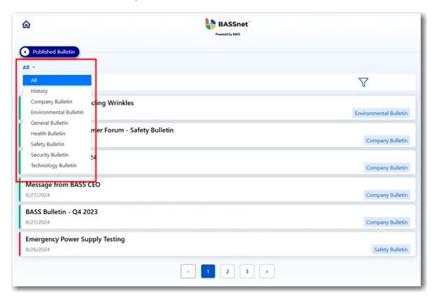
**Note:** These indicators are solely for categorisation and do not reflect whether the bulletin has been read or not.



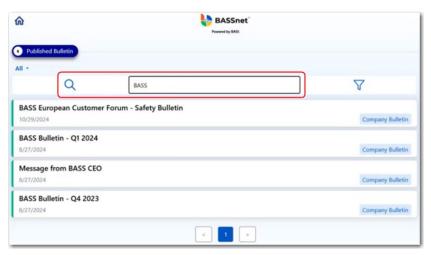


# • Filtering and Search

 Bulletins can be filtered by categories, such as Company Bulletin, General Bulletin, Environmental Bulletin, Safety Bulletin, etc.

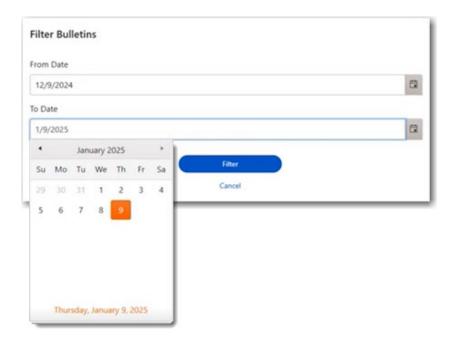


 $\circ$  Search bar  $\bigcirc$  allows crew members to locate specific bulletin titles using keywords.



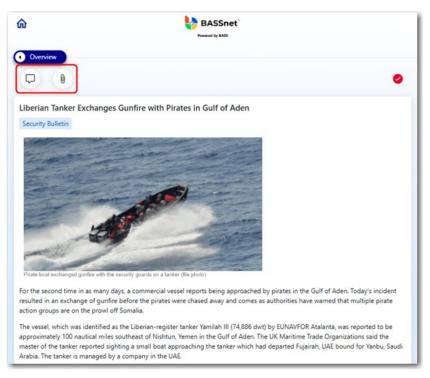
 Date filtering allows crew members to filter and display bulletins based on specified From and To dates, with a default range set to the past one month from the current date.





### Bulletin Access and Interaction

- Crew can view a listing of all bulletins published to them by office users, select a bulletin to read it, and then perform the following actions:
  - Add Comments Submit comments directly on the bulletin.





Acknowledge 
 — If reader acknowledgement is required by the bulletin category.







# **Enhancements**

☐ [CR 14318] Crew login activity, including user actions and the timestamps, are now recorded in the portal's back-end database for tracking.

# 2. Payslip

☐ [CR 15763] Crew payslips generated in the portal have been updated to match exactly with payslips generated in the HR Manager, ensuring standardisation, accuracy, and completeness of wage information.

---End of Document---